



# Content

		11	ļ
			9
			9
			9
			١
High P			N
High Resolution µA.M.T			9
			9
			9
			9
	•		9
German 2			_

About EVE Audio		
SC203		
SC20411		
SC20515		
Mounting & desktop solutions for SC20318		
Mounting solutions for SC204 & SC20519		
SC207		
SC208		
SC305 & SC307		
SC30531		
SC30735		
SC407 & SC408		
SC407		
SC408		
SC3010 & SC3012		
SC2010 F1		

SC301255	
Subwoofers59	
TS10761	
TS10863	
TS11065	
TS11267	
PMR 2.1069	
Technology71	
AMT tweeters & Grid	
SilverCone woofers	
Bass ports	
Passive radiators	
DSP & User interface	
SC monitor series control overview77	
Specifications 78	



#### **About EVE Audio**

Thank you for your interest in EVE Audio, the loudspeaker manufacturer from Berlin, Germany.

EVE Audio was found in May 2011 and is owned by Dipl-Ing. (FH) Roland Stenz, who graduated in electronics and studied Business Administration.

Roland possesses a true passion for quality audio and this has been evident throughout his long history within the audio industry.

During his career, Roland Stenz has worked in Research and Development for "Rundfunk- und Fernsehtechnisches Zentralamt RFZ", for a Berlin based Hi-Fi company and held a leading position at a well known, high-end reference monitor company for over 10 years.


His approach is to question the necessity

of each and every component in the audio circuitry, not only from an engineering point of view, but also from a user experience standpoint.

It soon became obvious that the answer was not in using off-the-shelf components, so the entire EVE Audio line was designed from the ground up. As such, most parts and components that can be found in EVE Audio speakers were produced according to Roland Stenz and his team's requirements.

The result is a complete range of active studio monitors and subwoofers, carefully designed to satisfy home recording users as well as studio professionals.

Many years of knowledge and experience are brought to EVE Audio – and we invite you to take a closer listen.

















Our SC203 becomes one of those few examples where small also means powerful. With its compact size and small footprint the SC203 is the perfect solution for professional desktops with limited space and also for discerning home and gaming users. The SC203 uses a 3" multilayer woofer coupled with a 1" voice coil capable of handling a longer linear excursion. With a 16 mm- height voice coil, a linear back and forth swing of 5 mm is easily achieved.

The simple goal of bringing the sound quality, low distortion and high resolution of our now famous A.M.T. tweeter to a much smaller format speaker required extensive R&D work to find the perfect solution for the SC203. In the end, a new tweeter was born: the new uA.M.T. Non-detachable loudspeaker grilles protect both, woofer and µA.M.T. tweeter against damage.

Please see pages 72-74 to learn more about our tweeter and woofer technology.

Each SC203 setup is configured as a 2-way master-slave system, and features four power amplifiers. Each woofer and tweeter gets its own dedicated 30 W PWM amplifier with separate filter section for precise control.

For optimal connectivity, the SC203 houses three inputs - analog RCA, digital optical and USB - which will allow you to conveniently connect a wide range of sources. A volume controlled subwoofer output lets you connect an additional subwoofer (TS107 or TS108) to the master speaker and create a powerful 2.1 system. A DIP switch located at the speaker's back panel allows you to select the SC203's to work as "satellites" from 80Hz and upwards, or as full range units.

With every EVE Audio speaker you also get high resolution DSP electronics for very precise control over several filter sections, accurate volume control, phase settings and balance. And all of this is accomplished directly from the speaker's front panel using a unique high precision knob.

In order eliminate all audible noise related to air turbulences and to extend the low end we implemented a passive radiator which sits on the backside of each speaker. That technology allows the system to go down to a surprisingly low 62Hz (-3dB).

For more details about our passive radiator technology or DSP concept please go to pages 76-77.

To further extend its flexibility, each speaker is provided with the FlexiPad, a v-notch shaped orange rubberized pad that allows you to decouple the speaker from its base and angle it precisely at 0°, 7.5° or 15°.

Accessories include our SC203 Mounting Adapter, which enables you to mount your speaker directly on any microphone or speaker stand that features a 3/8" thread. And why not combine it with our threaded wall mount adapter, and place your speaker directly on a wall, where it may be more convenient for your own space? The SC203 Mounting Adapter even makes good use of the included FlexiPad: by placing the FlexiPad between the speaker and the mounting adapter you are further decoupling unwanted resonances, and can even better arrange orientation for upright positioning at 0°. As expected, all necessary mounting screws are included.

SC203

### **SC203 Specs**

Dimensions (WxHxD)	116 x 190 x 134 mm
Dimensions (WxHxD)	4.56" x 7.48" x 5.27"
Free-field freq. range (-3dB	62Hz - 21kHz
Tweeter	μA.M.T.
Mid-Woofer	75mm/3"
Cross-over frequency	4800Hz
Maximum SPL @ 1m	94dB
Number of amplifiers	4
Output power (woofer)	30W
Output power (tweeter)	30W
Protection	Limiter
Settings	
Volume	-inf +6dB
High-shelf filter (-5dB - +3	dB) > 3kHz
Position	flat, desk, console
Low-shelf filter (-5dB - +3d	dB) < 300Hz

LED brightness setting	
Input select	
Input level dip switch	+8dBu/+22dBu
Standby dip switch	locks cont. mode
Satellite filter dip switch	80Hz HP filter
Connectors	
RCA in left-right	impedance 10k
Dig. optical input	TOSLink
USB input	Type B
RCA out	Sub out
<b>Power consumption</b>	
Standby	< 1W
Full output	110VA
Misc.	
Mounting option	
Weight (Master)	1.9 kg / 4.19 lb
Weight (Slave)	1.7 kg / 3.75 lb
Weight (Flexipad)	0.86 kg / 0.19 lb

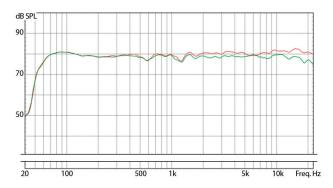






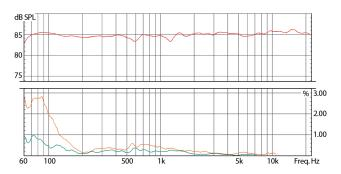
## Frequency response





SC203: Free-field frequency response (1/6 oct.): 0° / 30° horizontal off-axis

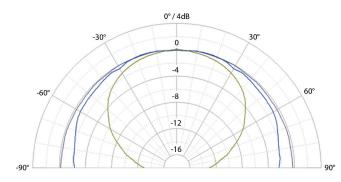
### **Distortion**



SC203: Distortion 2nd / 3rd vs frequency response

## (A) Horizontal dispersion





SC203: Polar pattern (1m): 200Hz / 1kHz / 5kHz









The SC204 are the smallest speakers in our studio monitors line and possess a very little footprint. But don't let their size deceive you, these monitors sound bigger than many monitors twice their size!

The SC204 uses a 4" SilverCone woofer driven by a sophisticated low distortion copper cap magnet system with a 1" voice coil responsible for creating a greater linear excursion. This produces a bigger dynamic than one would assume in a monitor of such small proportions.

Our AMT tweeter is our own proprietary technology that follows the rule of not using "off-the-shelf components" in order to achieve superior results. The preciseness and detail in the high frequency range, coupled with the general tightness of the bass and mid-range, make the SC204 a superb speaker that is easily used on the road (due to its reduced size) or as a second pair of speakers for your main setup.

The SC204 is completed with two 50W PWM amplifiers.

Please see pages 72-74 to learn more about EVE Audio's tweeter and woofer technology.

The SC204 also have the convenience of threaded screw inserts on the bottom and the back. That way, you can mount your SC204 on a regular microphone or speaker stand, or use the back plate for different wall mounting options available on the market.

With every EVE Audio speaker, you also get high resolution DSP electronics for very precise control over several filter sections, accurate volume control and phasesettings. And all of this accomplished directly from the speaker's front panel using a unique high precision knob.

We have optimized the bass port design on every EVE Audio monitor and opted for a large rear rectangular port with no hard edges.

For more details about our bass reflex design or DSP-concept please go to pages 76-77.

### SC204 Specs

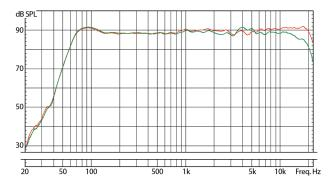
Dimensions (WxHxD)	145 x 230 x 195 mm
Dimensions (WxHxD)	5.71" x 9.06" x 7.68"
Free-field freq. range (-3dB	64Hz - 21kHz
Tweeter	AMT RS1
Mid-Woofer	100mm/4"
Cross-over frequency	3000Hz
Maximum SPL @ 1m	96dB
Number of amplifiers	2
Output power (woofer)	50W
Output power (tweeter)	50W
Protection	Limiter
Settings	
Volume	-inf +6dB
High-shelf filter (-5dB - +3	dB) > 3kHz

Desk filter boost (0dB - +3dB)	80Hz
Desk filter cut (-5dB - 0dB)	200Hz
Low-shelf filter (-5dB - +3dB)	< 300Hz
LED brightness setting	
Level-lock dip switch	
Filter-lock dip switch	
Connectors	
XLR in (impedance 10k)	
RCA in (impedance 10k)	
Power consumption	
Standby	< 1W
Full output	70VA
Misc.	
Backmounting thread inserts	
Mic stand thread inserts	
Weight	3.8 kg / 8.4 lb
-	-



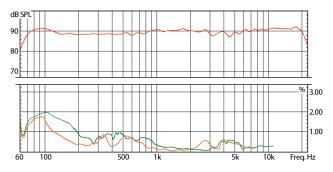
## Frequency response





SC204: Free-field frequency response (1/6 oct.): 0° / 30° horizontal off-axis

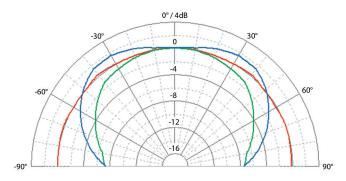
### **Distortion**



SC204: Distortion 2nd / 3rd vs frequency response

## (X) Horizontal dispersion





SC204: Polar pattern (1m): 200Hz / 1kHz / 5kHz







The SC205 is a two-way system with our 5" woofer. It might seem like a small speaker, but it definitely packs a punch. With an extended bass frequency response and an astounding output level, the SC205 will easily fill your room with exceptional sound.

The SC205 uses our 5" SilverCone woofer that features a very stiff glass fibre coated diaphragm. It is driven by a sophisticated low distortion copper cap magnet system that uses a 1" voice coil responsible for delivering a greater linear excursion.

All in all, this produces a bigger dynamic range than you would naturally assume from a speaker of these proportions.

The result is an unsurpassed audio transparency that, when coupled with our proprietary AMT tweeter and PWM amplifier, will surprise you with a very powerful and precise low end.

Our Air Motion Transformer is our own proprietary technology that follows the rule of not using "off-the-shelf components" when looking for the best possible results. The preciseness and detail in the high frequency range, along with the general tightness of the bass

and mid-range frequencies, will make the SC205 equally adequate for use on the road or in studio.

Please see pages 72-74 to learn more about EVE Audio's tweeter and woofer technology.

With every EVE Audio speaker, you also get high resolution DSP electronics for very precise control over several filter sections, accurate volume control and phase settings. And all of this is accomplished directly from the speaker's front panel using a unique high precision knob.

We have optimized the bass port design on every EVE Audio monitor and opted for a large rear rectangular port with no hard edges.

For more details about our bass reflex design or DSP-concept please go to pages 76-77.

The SC205 also comes with the convenience of threaded screw inserts on the bottom and the back. That way, you can mount your SC205 on a regular microphone or speaker stand, or use the back plate for different wall mounting options available on the market.

#### **SC205 Specs**

Dimensions (WxHxD) 175 x 275 x 233 mm Dimensions (WxHxD) 6.89" x 10.83" x 9.18" Free-field freq. range (-3dB) 53Hz - 21kHz Tweeter AMT RS1 Mid-Woofer 130mm/5" Cross-over frequency 3000Hz Maximum SPL @ 1m 101dB Number of amplifiers 2 Output power (woofer) 50W Output power (tweeter) 50W Protection Limiter Settings -inf. - +6dB Volume High-shelf filter (-5dB - +3dB) > 3kHz

TS108

	Desk filter boost (0dB - +3dB)	80Hz
	Desk filter cut (-5dB - 0dB)	180Hz
	Low-shelf filter (-5dB - +3dB)	< 300Hz
	LED brightness setting	
	Level-lock dip switch	
	Filter-lock dip switch	
	Connectors	
	XLR in (impedance 10k)	
	RCA in (impedance 10k)	
	Power consumption	
	Standby	< 1W
7	Full output	70VA
	Misc.	

5 kg / 11 lb

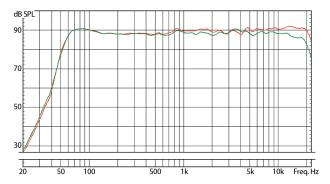
Backmounting thread inserts

Mic stand thread inserts

Weight

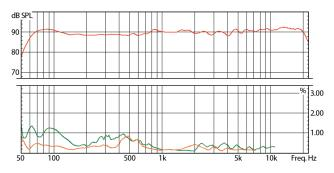
## $\bigcirc$ Frequency response





SC205: Free-field frequency response (1/6 oct.): 0° / 30° horizontal off-axis

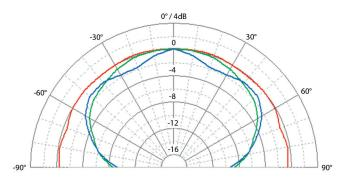
#### Distortion



SC205: Distortion 2nd / 3rd vs frequency response

## (A) Horizontal dispersion





SC205: Polar pattern (1m): 200Hz / 1kHz / 5kHz

## **Mounting & desktop solutions for SC203**

## **Mounting solutions for SC204 & SC205**



SC205 with mic thread wall mount



SC205 with adapter plate + K&M 24471 swivelling and tiltable speaker wall mount



SC205 with rear panel wall mount

SC203/FlexiPad combinations for different angles: 0°, 7,5° or 15°









The SC207 is our mid-range two-way monitor speaker and will be attractive to a large range of listeners, as its size and form factor make them appropriate for a lot of different rooms.

Are you a home-recording musician or producer? Not a problem. The SC207 has great power efficiency that will let you clearly examine what's happening in your music.

Are you a post-production professional working in a tight or smaller room? Not a problem. The modest and elegant size of the SC207, along with its quality precision, will make it great in your setup without overwhelming your working area.

Whatever you're doing, the SC207 will be there for you.

With the SC207, you get an extended bass frequency response (down to 44 Hz), courtesy of our 6.5" SilverCone woofer and driven by our sophisticated low distortion copper cap magnet system with our 1.5" voice coil. The result is a very tight and dynamic bass, along with the usual greater linear excursion.

A PWM amplifier section, with protectionlimiting and capable of delivering a short-term output power of 150W, guarantees that the SC207 will never run out of juice. And with a maximum output level of 106 dB (SPL @ 1m), you can be sure that there is plenty of power to make critical and precise judgements over your mixes.

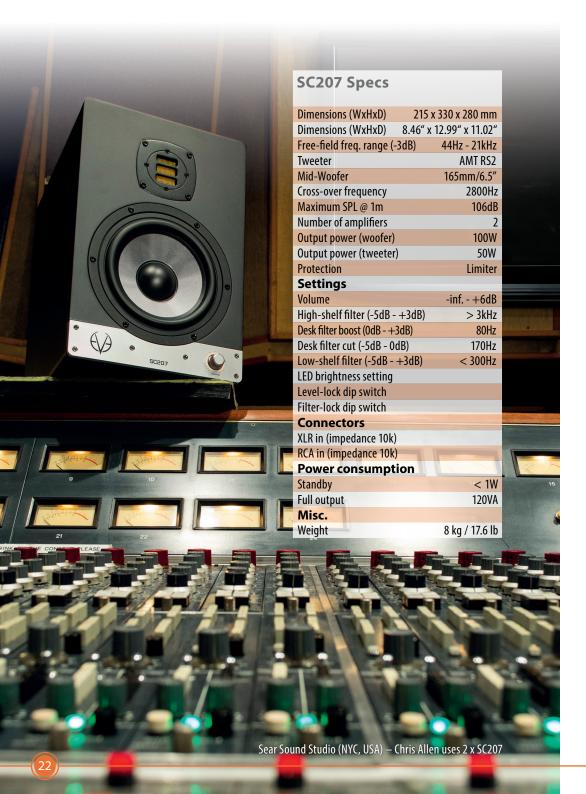
The SC207 is also the first EVE monitor model that uses our proprietary AMT RS2. That means it can deliver a higher output level that is due to a bigger magnet system inside.

Please see pages 72-74 to learn more about EVE Audio's tweeter and woofer technology.

With every EVE Audio speaker, you also get high resolution DSP electronics for very precise control over several filter sections, accurate volume control and phase settings. And all of this is accomplished directly from the speaker's front panel using a unique high precision knob.

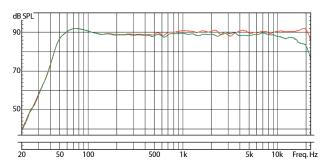
We have optimized the bass port design on every EVE Audio monitor and opted for a large rear rectangular port with no hard edges.

For more details about our bass reflex design or DSP-concept please go to pages 76-77.



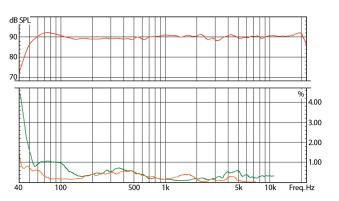
## Frequency response





SC207: Free-field frequency response (1/6 oct.): 0° / 30° horizontal off-axis

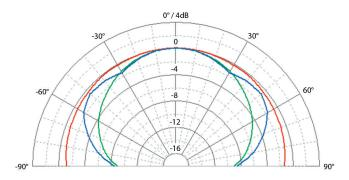
#### Oistortion



SC207: Distortion 2nd / 3rd vs frequency response

## **(4)** Horizontal dispersion





SC207: Polar pattern (1m): 200Hz / 1kHz / 5kHz







Do you need to hear a tight and full-frequency bass in your mixes but don't want to invest in a subwoofer just yet? Are you looking for a capable and detailed set of above-average size monitors? Then the SC208 is probably for you.

It features the same ease of use and detailed timbre reproduction of all other two-way monitors. But with a larger woofer and more powerful amplifiers, the SC208 will probably be used as a main speaker in a lot of professional and home studios.

With the SC208, you will be able to extend your bass frequency response down to 36 Hz. Our custom-made 8" SilverCone woofer driven by a sophisticated low distortion copper cap magnet system with our 1,5" voice coil will guarantee that you will not run out of bass response when it comes to the critical listening and comparison of your mixes.

The result is a very tight and dynamic bass, along with the usual greater linear excursion provided in every other EVE Audio model.

Our PWM amplifier stage, with protection-limiting, is able to deliver a short-

term output power of 200W for a maximum output level of 112 dB (SPL @ 1m). So you can be sure that there will be plenty of power to make critical and precise judgements over your mixes.

The SC208 also uses our proprietary AMT RS2. The RS2 stands for Ribbon System 2, meaning it has a bigger front plate and a larger magnet driving the motion with the utmost efficiency.

Please see pages 72-74 to learn more about EVE Audio's tweeter and woofer technology.

With every EVE Audio speaker, you also get high resolution DSP electronics for very precise control over several filter sections, accurate volume control and phase settings. And all of this is accomplished directly from the speaker's front panel using a unique high precision knob.

We have optimized the bass port design on every EVE Audio monitor and opted for a large rear rectangular port with no hard edges.

For more details about our bass reflex design or DSP-concept please go to pages 76-77.

## **SC208 Specs**

Dimensions (WxHxD) 255 x 390 x 330 mm Dimensions (WxHxD) 10.04" x 15.35" x 12.99" Free-field freq. range (-3dB) 36Hz - 21kHz Tweeter AMT RS2 Mid-Woofer 200mm/8" Cross-over frequency 2800Hz Maximum SPL @ 1m 112dB Number of amplifiers 2 Output power (woofer) 150W Output power (tweeter) 50W Protection Limiter Settings -inf. - +6dB

High-shelf filter (-5dB - +3dB)	> 3kHz
Desk filter boost (0dB - +3dB)	80Hz
Desk filter cut (-5dB - 0dB)	160Hz
Low-shelf filter (-5dB - +3dB)	< 300Hz
LED brightness setting	
Level-lock dip switch	
Filter-lock dip switch	

#### Connectors

XLR in (impedance 10k) RCA in (impedance 10k)

## Power consumption Standby

Symmetry Recordings Studio (UK) — DJ Break uses 2 x SC208 + TS112

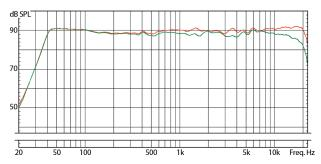
 Standby
 < 1W</td>

 Full output
 170VA

 Misc.
 Weight
 8 kg / 17.6 lb

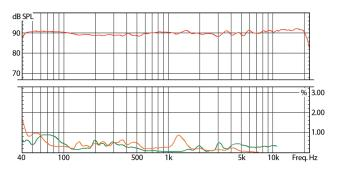
## Frequency response





SC208: Free-field frequency response (1/6 oct.): 0° / 30° horizontal off-axis

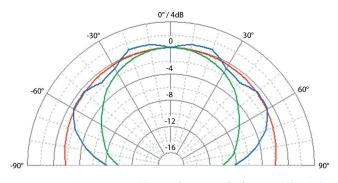
### Distortion



SC208: Distortion 2nd / 3rd vs frequency response

## (I) Horizontal dispersion





SC208: Polar pattern (1m): 200Hz / 1kHz / 5kHz



Our three-way systems are designed around the concept to distribute the frequencies properly between all individual components and raise the efficiency of your speakers effectively.

Both models of our three-way system monitors were carefully designed to be equally comfortable and precise in a stereo or surround set up. In the latter case, the SC305 and SC307 will also work perfectly as a center channel.

With our SC305 and SC307 one of the woofers is delivering sound only up to 350 Hz and 300 Hz respectively, functioning as a kind of "bass woofer". The other woofer gives you a fuller range up to the 3000 Hz crossover frequency as a bass-midrange driver.

This means less effective physical work being made by each individual woofer, which in turn will result in less mechanical inertia and a more efficient sound transmission.

And no worries determining how to

place the SC305 or SC307 in your room or studio properly. Our DSP section will assist you in choosing the speaker for left and right hand side. So you will always get proper symmetry between your speakers, instead of having to move them around as usual. With a DIP switch, located on the rear of the speakers, these settings for room adaption can be temporary locked.

With every EVE Audio speaker, you also get high resolution DSP electronics for very precise control over several filter sections, accurate volume control and phase settings. And all of this is accomplished directly from the speaker's front panel using a unique high precision knob.

We have optimized the bass port design on every EVE Audio monitor and opted for a large rear rectangular port with no hard edges.

For more details about our bass reflex design or DSP-concept please go to pages 76-77.











Rekommenderar

The SC305 combines the power from three different amplifiers to deliver a very efficient, dynamic and low noise sound reproduction.

With its moderate size and superb technical characteristics, the SC305 model has virtually no competition on the market today. Don't miss the chance to check them out for yourself!

With the SC305 one of the woofers is delivering sound only up to 350 Hz, functioning as a kind of "bass woofer". The other woofer gives you a fuller range up to the 3000 Hz crossover frequency as a bass-midrange driver.

Both woofers consist of our proprietary 5" SilverCone, the same that is used in the smaller SC205 model and features our sophisticated low distortion copper cap magnet system. However, due to the fact that two of these woofers are being used simultaneously, you get a bigger frequency response - down to 50 Hz.

The SC305 also makes use of the proprietary AMT RS3 tweeter, which uses a bigger front plate and a bigger internal magnet to drive the AMT tweeter with greater efficiency.

Please see pages 72-74 to learn more about EVE Audio's tweeter and woofer technology.

The three 50 W PWM power amplifiers won't leave you lacking any power either.

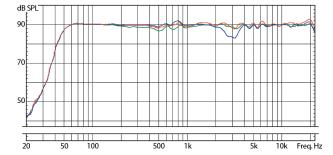
All in all, the SC305 will probably be regarded as the single most detailed three-way monitor speaker in the market for its specific size and price range.

#### SC305 Specs

Dimensions (WxHxD)	425 x 180 x 250 mm
Dimensions (WxHxD)	16.73" x 7.09" x 9.84"
Free-field freq. range (-30	dB) 50Hz - 21kHz
Tweeter	AMT RS3
Mid-Woofer	130mm/5"
Woofer	130mm/5"
Cross-over frequencies	350Hz/3000Hz
Maximum SPL @ 1m	108dB
Number of amplifiers	3
Output power (woofers)	2 x 50W
Output power (tweeter)	50W
Protection	Limiter
Settings	
Volume	-inf +6dB

High-shelf filter (-5dB - +3dB)	> 3kHz	
Desk filter boost (0dB - +3dB)	80Hz	
Desk filter cut (-5dB - 0dB)	180Hz	
Low-shelf filter (-5dB - +3dB)	< 300Hz	
LED brightness setting		
Level-lock dip switch		
Filter-lock dip switch		
Woofer-Sel. dip switch		
Connectors		
XLR in (impedance 10k)		
RCA in (impedance 10k)		
Power consumption		
Standby	< 1W	
Full output	110VA	
Misc.		
Weight	8.5kg/18.7lb	

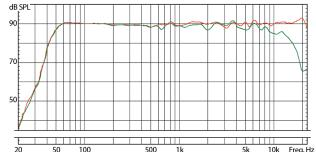
## Frequency response





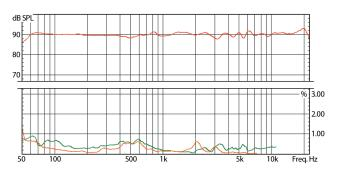
SC305, horizontal placement: Free-field frequency response (1/6 oct.): -15° / 0° / +15° horizontal off-axis





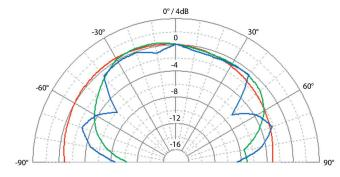
SC305, vertical placement: Free-field frequency response (1/6 oct.): 0° / 30° horizontal off-axis

#### Distortion



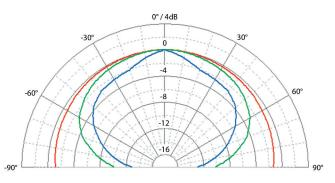
SC305: Distortion 2nd / 3rd vs frequency response

## **(Victor)** Horizontal dispersion



SC305, horizontal placement: Polar pattern (1m): 200Hz / 1kHz / 5kHz





SC305, verticalal placement: Polar pattern (1m): 200Hz / 1kHz / 5kHz

(32









The SC307 is the second model in our three-way system monitor range. This powerful monitor is perfectly suited for both near- and midfield monitoring. And, in surround set ups, the SC307 will work excellently as a center channel too.

Both woofers consist of our proprietary 6.5" SilverCone, the same that is used in our two-way system, the SC207, and feature our sophisticated low distortion copper cap magnet system. However, due to the fact that two of these woofers are being used simultaneously, you get a bigger frequency response down to 40 Hz.

One of the woofers serves frequencies up to 300 Hz as a kind of "bass" whilst the other woofer gives you a fuller range as a bass-midrange driver, up to the 3000 Hz crossover frequency. From that frequency

on, our AMT tweeter takes over.

This minimizes interference between the drivers and also allows the SC307 to deliver a very efficient and dynamic sound reproduction.

The SC307 also makes use of the proprietary AMT RS2 tweeter, which uses a bigger front plate, and a bigger internal magnet to drive the AMT tweeter with greater efficiency.

Please see pages 72-74 to learn more about EVE Audio's tweeter and woofer technology.

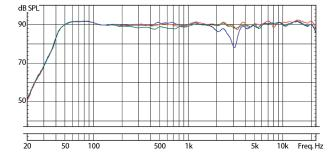
The three 2x100 + 50 W PWM power amplifiers won't leave you lacking any power either, as the maximum sound pressure level of 114 dB (SPL @ 1m) will attest.

#### **SC307 Specs**

Dimensions (WxHxD)	500 x 215 x 310 mm
Dimensions (WxHxD)	19.69" x 8.46" x 12.2"
Free-field freq. range (-30	dB) 40Hz - 21kHz
Tweeter	AMT RS2
Mid-Woofer	165mm/6.5"
Woofer	165mm/6.5"
Cross-over frequencies	300Hz/2800Hz
Maximum SPL @ 1m	114dB
Number of amplifiers	3
Output power (woofers)	2 x 100W
Output power (tweeter)	50W
Protection	Limiter
Settings	
Volume	-inf +6dB

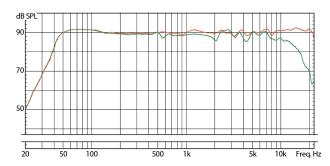
High-shelf filter (-5dB - +3dB)	> 3kHz
Desk filter boost (0dB - +3dB)	80Hz
Desk filter cut (-5dB - 0dB)	160Hz
Low-shelf filter (-5dB - +3dB)	< 300Hz
LED brightness setting	
Level-lock dip switch	
Filter-lock dip switch	
Woofer-Sel. dip switch	
Connectors	
XLR in (impedance 10k)	
RCA in (impedance 10k)	
Power consumption	
Standby	< 1W
Full output	120VA
Misc.	
Weight	12.4 kg / 27.3 lb

## Frequency response



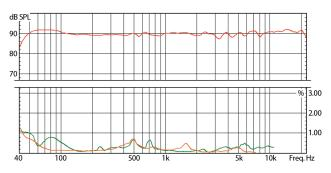
SC307, horizontal placement: Free-field frequency response (1/6 oct.): -15° / 0° / +15° horizontal off-axis





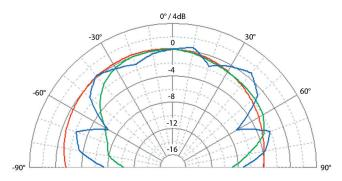
SC307, vertical placement: Free-field frequency response (1/6 oct.): 0° / 30° horizontal off-axis

#### **Distortion**



SC307: Distortion 2nd / 3rd vs frequency response

## **(Victor)** Horizontal dispersion



SC307, horizontal placement: Polar pattern (1m): 200Hz / 1kHz / 5kHz



0°/4dB -30° 0 -60° -8 -12 -16 -16

SC307, vertical placement: Polar pattern (1m): 200Hz / 1kHz / 5kHz





If you are looking for a combination of both quality precision and power for your main studio speakers, you can't go wrong with the SC4 series.

Both models – the SC407 and SC408 – feature a very powerful amplifier array, with one amplifier per driver.

The larger woofers duplicate all frequencies up to a certain crossover frequency. The mid-range woofer picks up from there. This also means all our four-way speakers are symmetrical, as the woofers do not serve different frequency bands, but essentially duplicating the bass frequencies with an utmost preciseness.

#### The result?

Incredible bass reproduction, a very linear response, and plenty of power to shake up your main studio control room.

The stylish grey plate in the middle of the speaker not only houses the midrange woofer and AMT tweeter, but it can also be rotated to place your speaker vertically or horizontally.

With every EVE Audio speaker, you also get high resolution DSP electronics for very precise control over several filter sections, accurate volume control and phase settings. And all of this is accomplished directly from the speaker's front panel using a unique high precision knob.

We have also optimized the bass port design on every EVE Audio monitor and opted for a large rear rectangular port with no hard edges.

For more details about our bass reflex design or DSP-concept please go to pages 76-77.







Our SC407 is the smaller monitor in our range of four-way systems, but it's by no means small!

Two 6.5" SilverCone woofers with a specially made its sophisticated 1.5" voice coil extend the bass frequency response down to 35Hz and work simultaneously up to 280Hz.

An extra-developed 4" SilverCone midrange unit joins these high quality bass drivers that endows these speakers with a greater linear excursion and clear and accurate midranges. The bass and mid woofers in our SC407 feature our very low distortion copper cap magnet system. They combine our unique glass fibre coated diaphragms to deliver sound spectacularly detailed and clear.

Our proprietary AMT RS3 tweeter houses a bigger magnet system to deliver a

higher output level with virtually no distortion, even at high output levels.

Please see pages 72-74 to learn more about EVE Audio's tweeter and woofer technology.

Each driver is provided with its own separate PWM amplifier and able to deliver a total short-term output power of 590W. With a maximum output level of 116dB (SPL @ 1 m) you'll definitely be able to judge your mixes precisely, whatever their intended output level is.

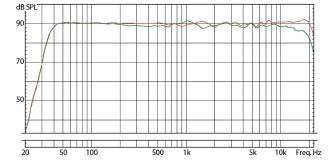
As the SC407 combines perfectly powerful bass with a very transparent midrange and crystal clear high frequencies, it is predestined to be the perfect tool for mid-to-large size control rooms, where quality and consistent power output are the most important variables.

#### **SC407 Specs**

Dimensions (WxHxD)	600 x 260 x 320 mm
Dimensions (WxHxD)	23.62" x 10.24" x 12.6"
Free-field freq. range (-	3dB) 35Hz - 21kHz
Tweeter	AMT RS3
Mid-Driver	100mm/4"
Woofers	2 x 165mm/6.5"
Cross-over frequencies	280Hz/3000Hz
Maximum SPL @ 1m	116dB
Number of amplifiers	4
Output power (woofers)	2 x 185W
Output power (Mid-driv	ver) 180W
Output power (tweeter)	50W
Protection	Limiter
Settings	
Volume	-inf +6dB

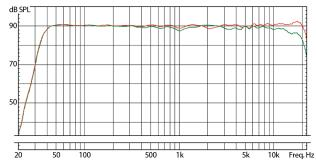
High-shelf filter (-5dB - +3dB)	> 3kHz
Desk filter boost (0dB - +3dB)	80Hz
Desk filter cut (-5dB - 0dB)	160Hz
Low-shelf filter (-5dB - +3dB)	< 300Hz
LED brightness setting	
Level-lock dip switch	
Filter-lock dip switch	
Input level dip switch	+7dBu/+22dBu
Connectors	
XLR in (impedance 10k)	
RCA in (impedance 10k)	
<b>Power consumption</b>	
Standby	< 1W
Full output	300VA
Misc.	
Weight	18 kg / 39.7 lb

## Frequency response

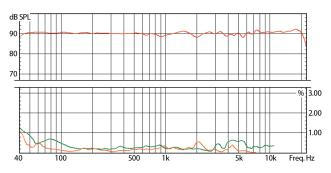


SC407, horizontal configuration: Free-field frequency response (1/6 oct.): 0° / 30° horizontal off-axis



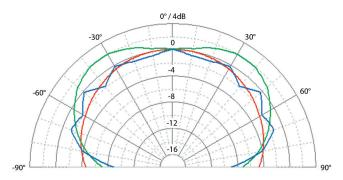


#### **Distortion**



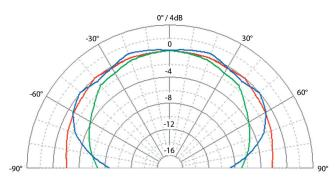
SC407: Distortion 2nd / 3rd vs frequency response

## ( Horizontal dispersion



SC407, horizontal configuration: Polar pattern (1m): 200Hz / 1kHz / 5kHz





SC407, vertical configuration: Polar pattern (1m): 200Hz / 1kHz / 5kHz







The SC408 is the largest four-way system monitor that EVE Audio produces and the perfect choice for larger control rooms where engineers look for the correct combination of power and precision.

A pair of 8" SilverCone woofers covers the frequency range from an earthshattering 32 up to 250Hz. This will guarantee you a powerful, accurate and tight bass reproduction. A sophisticated low distortion copper cap magnet system and 1.5" voice coil are responsible for creating a greater linear excursion, which will give you a very clear and accurate bass.

A 5" midrange unit that also features our very low distortion copper cap magnet system and our Air Motion Transformer RS3 complete the system. The AMT RS3 – the same as in the SC407 model – houses a bigger magnet system to deliver a

higher output level with virtually less distortion.

Please see pages 72-74 to learn more about EVE Audio's tweeter and woofer technology.

Each driver is provided with its own separate PWM amplifier that is able to deliver a total short-term output power of 800 W. With a maximum output level of 118dB (SPL @ 1 m), there's plenty of power to keep the air moving, even in the larger control rooms.

The SC408 combines a perfectly powerful bass with a transparent midrange and crystal clear high frequency reproduction. For those reasons, we believe it will be the tool of choice for most mid-size to larger control rooms and studios.

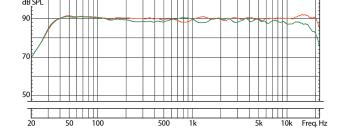
#### **SC408 Specs**

Dimensions (WxHxD)	710 x 330 x 440 mm
Dimensions (WxHxD)	27.95" x 12.99" x 17.32"
Free-field freq. range (-:	32Hz - 21kHz
Tweeter	AMT RS3
Mid-Driver	130mm/5"
Woofers	2 x 200mm/8"
Cross-over frequencies	250Hz/3000Hz
Maximum SPL @ 1m	118dB
Number of amplifiers	4
Output power (woofers)	2 x 250W
Output power (Mid-driv	er) 250W
Output power (tweeter)	50W
Protection	Limiter
Settings	
Volume	-inf +6dB

High-shelf filter (-5dB - +3dB)	> 3kHz
Desk filter boost (0dB - +3dB)	80Hz
Desk filter cut (-5dB - 0dB)	160Hz
Low-shelf filter (-5dB - +3dB)	< 300Hz
LED brightness setting	
Level-lock dip switch	
Filter-lock dip switch	
Input level dip switch	+7dBu/+22dBu
Connectors	
XLR in (impedance 10k)	
RCA in (impedance 10k)	
Power consumption	
Standby	< 1W
Full output	350VA
Misc.	
Weight	29.5 kg / 65 lb

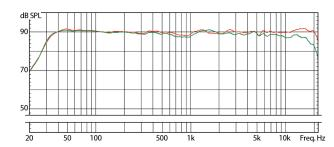
## Frequency response





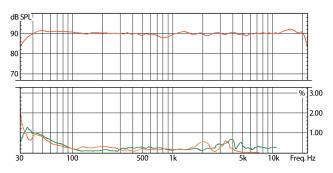
SC408, horizontal configuration: Free-field frequency response (1/6 oct.): 0° / 30° horizontal off-axis





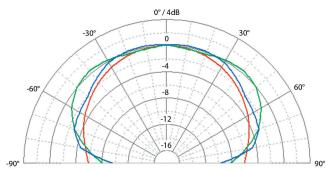
SC408, vertical configuration: Free-field frequency response (1/6 oct.): 0° / 30° horizontal off-axis

#### Distortion



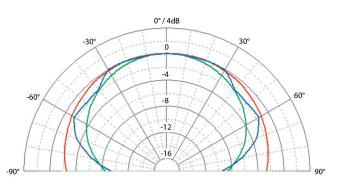
SC408: Distortion 2nd / 3rd vs frequency response

## **(Varizontal dispersion**



SC408, horizontal configuration: Polar pattern (1m): 200Hz / 1kHz / 5kHz





SC408, vertical configuration: Polar pattern (1m): 200Hz / 1kHz / 5kHz







For large recording and mastering studios, film and television post-production facilities, cinema applications and in-wall installations, nothing beats our main monitoring systems; SC3010 and SC3012.

Both models feature a very powerful amplifier array, with one amplifier custom specified per driver. The drivers found in these models were completely developed from scratch to deliver a perfect balance of high sound pressure levels, low distortion and optimised directivity. Each and every driver works efficiently and effectively within its specified frequency range, exactly as intended.

The SC3010/SC3012 systems were also built with in-wall installations in mind. When used in this manner, acoustic filter modifications can be engaged by adjusting the filter controls to "inwall". We've even provided a set of high-density quality foam so that the backfiring bass ports can be physically closed, improving the quality and focus of the speaker's response.

The stylish silver centre module, which houses the midrange driver and AMT

tweeter, can be rotated 90-degrees, allowing the speakers to be positioned either horizontally or vertically. This helps to preserve control room sight lines and further optimises acoustic performance. We've also taken great care in the design of the front of the speaker, using an ultra-stiff front plate made out of a combination of rigid plywood and a special inner construction to reduce unwanted resonances.

With every EVE Audio speaker, you also get high resolution DSP electronics for a very precise control over several filter sections, accurate volume control and phase settings. And all of this is accomplished directly from the speaker's front panel using a unique high precision rotary encoder.

A lot of attention went into the development of our bass ports. After much deliberation we opted for a large rear rectangular port with no hard edges, as these provided the best results without unwanted side effects.

For more details about our bass reflex design or DSP-concept please go to pages 76-77.







SC3010 – the smallest of the biggest

The SC3010 is the smallest in our range of main monitors, and it's a high resolution speaker that is able to reproduce the entire audible frequency range with an ultra-low level of distortion.

One 10" SilverCone bass woofer, with an extreme long excursion, provides for an extraordinarily clean low frequency reproduction down to 29 Hz (-3 dB). Its hexagonal glass fibre layered diaphragm will easily reproduce all audio content, even at higher than usual SPL's.

The SC3010 also features our newly developed 5" midrange unit. Its glass fibre layered Rohacel™ sandwich diaphragm delivers a clear and detailed midrange frequency reproduction. Both the 10" SilverCone woofer and 5" SilverCone midrange are equipped with our very low distortion copper cap magnet system.

And then you have our new and unique Air Motion Transformer RS6, which is exclusive to the SC3010 and SC3012 monitors. This new AMT is 2.5 times bigger than the RS1, RS2 and RS3 Air Motion Transformer units, and it is a crucial part of the system as it helps to couple the middle and high frequencies with great precision. Our team was able to engineer the RS6 to set its crossover frequency at 1800 Hz, a very important frequency for human hearing and subsequently, music

production.

The result? Smooth directivity, very low distortion and a well defined middle and upper frequency range.

Our proprietary AMT RS6 will redefine your perception of how a tweeter should perform. The RS6 was especially designed for unparalleled precise reproduction, even at high output levels, which will definitely help you take your mixes to the next level.

Please see pages 72-74 to learn more about EVE Audio's driver technology.

Each driver in the SC3010 is serviced by its own PWM amplifier. The tweeter and midrange sections each feed off their own 250 W amplifier, while the bass woofer is amplified by a bridged 800 W PWM module. Naturally, all drivers are protected with a limiter detection circuit. With a maximum output of 114 dB (SPL @ 1 m), you will definitely be able to judge your mixes precisely, whatever their final intended output level is.

The SC3010 is a three-way system that combines powerful bass reproduction with a very transparent and present midrange and crystal clear high frequency reproduction. Make no mistakes: whether you're producing your new hip-hop hit or mastering the contemporary works, the SC3010's will be there for you and they will tell it like it is. Bad mixes no longer have a place to hide.

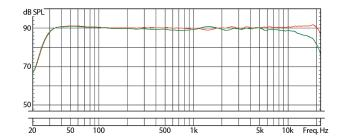
### SC3010 Specs

Dimensions (WxHxD)	380 x 580 x 440 mm
Dimensions (WxHxD)	14.96" x 22.83" x 17.32"
Free-field freq. range (-:	3dB) 29Hz - 21kHz
Tweeter	AMT RS6
Mid-Driver	130mm/5"
Woofer	250mm/10"
Cross-over frequencies	240Hz/1800Hz
Maximum SPL @ 1m	114dB
Number of amplifiers	3
Output power (woofer)	800W
Output power (Mid-driv	er) 250W
Output power (tweeter)	250W
Protection	Limiter
Settings	
Volume	-inf +6dB

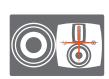
High-shelf filter (-5dB - +3dB)	> 3kHz
Desk filter boost (0dB - +3dB)	80Hz
Desk filter cut (-5dB - 0dB)	160Hz
Low-shelf filter (-5dB - +3dB)	< 300Hz
LED brightness setting	
Level-lock dip switch	
Filter-lock dip switch	
Input level dip switch	+7dBu/+22dBu
Connectors	
XLR in (impedance 10k)	
RCA in (impedance 10k)	
Power consumption	
Standby	< 1W
Full output	1000VA
Misc.	
Weight	37 kg / 81.6 lb

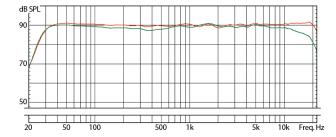
## Frequency response





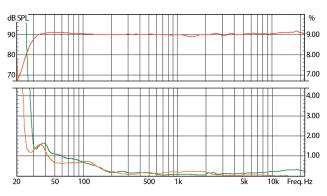
SC3010, vertical configuration: Free-field frequency response (1/6 oct.): 0° / 30° horizontal off-axis





SC3010, horizontal configuration: Free-field frequency response (1/6 oct.): 0° / 30° horizontal off-axis

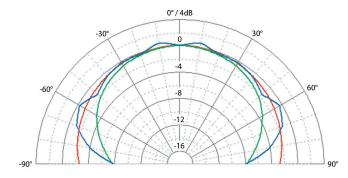
#### **Distortion**



SC3010: Distortion 2nd / 3rd vs frequency response

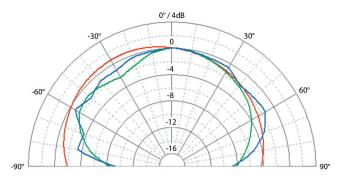
## **(Varizontal dispersion**





SC3010, vertical configuration: Polar pattern (1m): 200Hz / 1kHz / 5kHz





SC3010, horizontal configuration: Polar pattern (1m): 200Hz / 1kHz / 5kHz







SC3012 - power and precision

The SC3012 is a high-resolution speaker, which sits at the crossroads of power and precision. This monitors is perfectly at home in any serious recording or mastering studio.

One sophisticated 12" SilverCone is in charge of covering a frequency range that goes as low as 25Hz (-3dB). Its long excursion driver will easily reproduce the lowest frequencies with an extraordinarily low harmonic distortion level.

The SC3012 also features our newly developed 5" midrange unit. Its glass fibre layered Rohacel™ sandwich diaphragm is responsible for clear and detailed midrange frequency reproduction. Both the 12" SilverCone woofer and 5" SilverCone midrange are equipped with our very low distortion copper cap magnet system.

The Air Motion Transformer (AMT) RS6 completes the system. Due to its larger size, when compared with the RS1/2/3 AMT's (2.5 x times larger), the RS6 was developed to allow the SC3010/SC3012 to couple a faithful high frequency reproduction along with a clear and detailed

high mid-range.

The crossover frequency goes down to 1800Hz, ensuring a smooth directivity, and a very well defined mid to high-range response.

For more information about our Air Motion Transformer technology, please visit page 72.

Each driver is powered by its own custom specified PWM amplifier. Tweeter and midrange are supported with a 250W amplifier each while the bass woofer is amplified with a bridged 800W PWM module. All drivers are protected with a limiter detection circuit.

With a maximum output level of 118dB (SPL @ 1 m) you'll easily be able to judge your mixes precisely, whatever their intended output level is.

Simply put, the SC3012 is the perfect match of robustness and accuracy, where the whole becomes more than the sum of the parts. The SC3012 represents the pinnacle of EVE Audio engineering, our flagship model, and with good reason. This is the monitor you have been looking for.

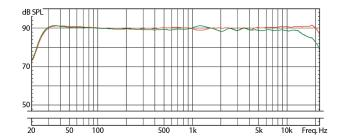
### SC3012 Specs

Dimensions (WxHxD)	435 x 650 x 490 mm
Dimensions (WxHxD)	17.13" x 25.59" x 19.29"
Free-field freq. range (-	-3dB) 25Hz - 21kHz
Tweeter	AMT RS6
Mid-Driver	130mm/5"
Woofer	300mm/12"
Cross-over frequencies	220Hz/1800Hz
Maximum SPL @ 1m	118dB
Number of amplifiers	3
Output power (woofer)	800W
Output power (Mid-dri	ver) 250W
Output power (tweeter	) 250W
Protection	Limiter
Settings	
Volume	-inf +6dB

High-shelf filter (-5dB - +3dB)	> 3kHz
Desk filter boost (0dB - +3dB)	80Hz
Desk filter cut (-5dB - 0dB)	160Hz
Low-shelf filter (-5dB - +3dB)	< 300Hz
LED brightness setting	
Level-lock dip switch	
Filter-lock dip switch	
Input level dip switch	+7dBu/+22dBu
Connectors	
XLR in (impedance 10k)	
RCA in (impedance 10k)	
<b>Power consumption</b>	
Standby	< 1W
Full output	1000VA
Misc.	
Weight	44 kg / 97 lb

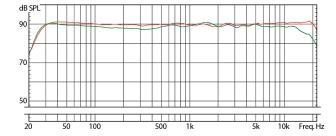
## Frequency response





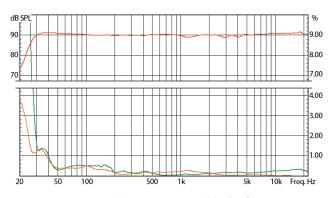
SC3012, vertical configuration: Free-field frequency response (1/6 oct.): 0° / 30° horizontal off-axis





SC3012, horizontal configuration: Free-field frequency response (1/6 oct.): 0° / 30° horizontal off-axis

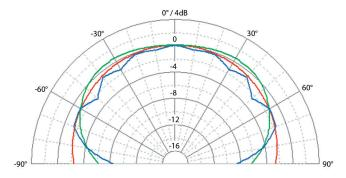
#### **Distortion**



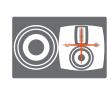
SC3012: Distortion 2nd / 3rd vs frequency response

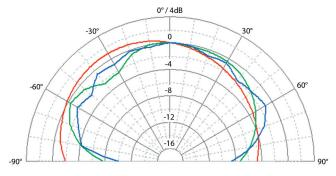
## **(Victor)** Horizontal dispersion






SC3012, vertical configuration: Polar pattern (1m): 200Hz / 1kHz / 5kHz





SC3012, horizontal configuration: Polar pattern (1m): 200Hz / 1kHz / 5kHz

#### **Subwoofers**



To achieve this, the range of EVE's Subwoofers follows our policy of using only high quality components in combination with an "out of the box thinking". This has enabled us to bring the best possible products to the market place. We have paid the highest attention to properly extend the frequency range of our speakers and have put even more care into our subwoofer designs: long excursion woofers are combined with passive radiators to achieve lower frequencies and less distortion. With this kind of design, all audible noise coming from air turbulences within bass reflex tubes disappear, as well as all the multiple pipe resonances that are a side-effect of a two-sided pipe opening.

Every ThunderStorm subwoofer has detailed controls like switchable satellite filters (full range and 85Hz), phase switch controls (0°, 180°) and variable

subwoofer filter frequencies (60....140Hz and LFE mode) to let you tailor and adjust your ThunderStorm to your specific room. With every EVE Audio subwoofer, you get balanced XLR In- and Outputs (Stereo In and Out, LFE In, LFE/Sub Out) for greater convenience.

The included remote control gives you direct acces to all parameters like filters, phase and volume settings. It also will let you adjust not only the subwoofers's volume but also the complete stereo systems's volume while sitting comfortably in your sweet spot. Plus, a pure satellite option mutes the subwoofer and removes the high-pass for a listening to your near field monitors in full range. With every EVE Audio subwoofer, you get balanced XLR In- and Outputs (Stereo In and Out, LFE In, LFE/Sub Out) for greater convenience.

The included remote control will let you adjust not only the subwoofer's volume but also the complete stereo system's volume while sitting comfortably in your sweet spot.









The TS107 is the smallest model in the range of EVE Audio subwoofers. It features a very efficient 100 W PWM amplifier that drives a proprietary 6.5"

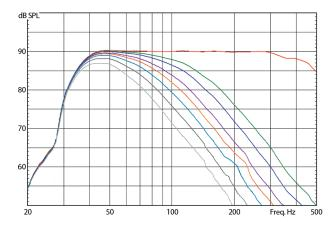
#### **TS107 Specs**

230 x 355 x 300 mm
9.06" x 13.98" x 11.81"
dB) 36Hz - 300Hz
165mm/6.5"
102dB
1
100W
Limiter
s+sub) -inf +6dB
-inf +6dB
+7dBu/+22dBu

woofer. This guarantees a frequency response of down to 36 Hz, up to 300 Hz, for a maximum output power of 102 dB (SPL @ 1m).

Phase inversion	0°/180°		
Switchable satellite filter flat/80H			
Variable subwoofer filter 60Hz-140Hz + LFE			
Remote control			
Connectors			
XLR in Left (impedance 10k)			
XLR in Right (impedance 10k)			
XLR in LFE (impedance 10k)			
XLR out Left satellite (impedance 10k)			
XLR out Right satellite (impedance 10k)			
XLR out LFE (impedance 10k)			
Power consumption	1		
Standby	< 1W		
Full output 120VA			
Misc.			
Weight	8.2kg/18.1lb		

## Frequency response



TS107: Free-field frequency response (1/6 oct.): LFE + different filter settings down to 60Hz









The TS108 model houses a very efficient 150 W PWM amplifier that drives a proprietary 8" woofer. This guarantees a

## **TS108 Specs**

Dimensions (WxHxD) 280	x 415 x 365 mm
Dimensions (WxHxD) 11.02"	x 16.34" x 14.37"
Free-field freq. range (-3dB)	33Hz - 300Hz
Woofer	195mm/8"
Maximum SPL @ 1m	105dB
Number of amplifiers	1
Output power	150W
Protection	Limiter
Settings	
System volume (satellites+sub	) -inf +6dB
Subwoofer volume	-inf +6dB
Level-lock dip switch	
Filter-lock dip switch	
Input level dip switch	+7dBu/+22dBu

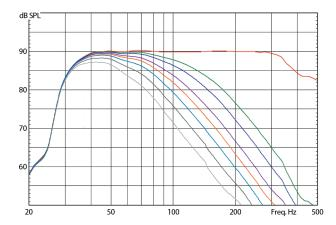
frequency response of down to 33 Hz, up to 300 Hz, for a maximum output power of 105 dB (SPL @ 1m).

Weight

Phase inversion	0°/180°		
Switchable satellite filter	flat/80Hz		
Variable subwoofer filter	60Hz-140Hz + LFE		
Remote control			
Connectors			
XLR in Left (impedance 10k	<u>:</u> )		
XLR in Right (impedance 10k)			
XLR in LFE (impedance 10k)			
XLR out Left satellite (impedance 10k)			
XLR out Right satellite (imp	edance 10k)		
XLR out LFE (impedance 10	k)		
<b>Power consumption</b>	1		
Standby < 1W			
Full output 170VA			
Misc.			

11.5 kg /25.3 lb

## Frequency response



TS108: Free-field frequency response (1/6 oct.): LFE + different filter settings down to 60Hz



0°/180°

19.6 kg /43.2 lb











The TS110 model features a very efficient 250 W PWM amplifier that drives a proprietary 8" woofer. This guarantees a frequency response of down to 28 Hz, up to 300 Hz, for a maximum output power of 108 dB (SPL @ 1m) with plenty of power for most needs.

Phace inversion

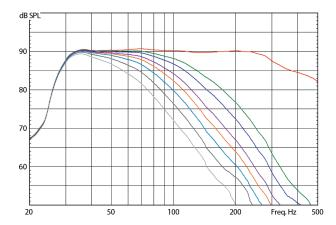
Weight

#### **TS110 Specs**

Dimensions (WxHxD) 330	x 485 x 430 mm
Dimensions (WxHxD) 12.99"	x 19.09" x 16.93"
Free-field freq. range (-3dB)	28Hz - 300Hz
Woofer	250mm/10"
Maximum SPL @ 1m	108dB
Number of amplifiers	1
Output power	250W
Protection	Limiter
Settings	
System volume (satellites+sub	) -inf +6dB
Subwoofer volume	-inf +6dB
Level-lock dip switch	
Filter-lock dip switch	
Input level dip switch	+7dBu/+22dBu

riiase iiiversioii	0 / 160				
Switchable satellite filter	flat/80Hz				
Variable subwoofer filter	60Hz-140Hz + LFE				
Remote control					
Connectors					
XLR in Left (impedance 10k	<u>(</u> )				
XLR in Right (impedance 10	)k)				
XLR in LFE (impedance 10k)					
XLR out Left satellite (impe	dance 10k)				
XLR out Right satellite (impedance 10k)					
XLR out LFE (impedance 10k)					
<b>Power consumption</b>	1				
Standby < 1W					
Full output 250VA					
Misc.					

## Frequency response



TS110: Free-field frequency response (1/6 oct.): LFE + different filter settings down to 60Hz











# TS112

The TS112 is our largest "no compromise" subwoofer.

The highly efficient PWM amp is capable of 400 W of short term output power. The powerful amplifier, coupled with a large proprietary 12" woofer will guarantee

#### **TS112 Specs**

Dimensions (WxHxD)	390 x 560 x 508 mm
Dimensions (WxHxD)	15.35" x 22.05" x 20"
Free-field freq. range (-3d	B) 24Hz - 300Hz
Woofer	300mm/12"
Maximum SPL @ 1m	112dB
Number of amplifiers	1
Output power	400W
Protection	Limiter
Settings	
System volume (satellites-	+sub) -inf +6dB
Subwoofer volume	-inf +6dB
Level-lock dip switch	
Filter-lock dip switch	
Input level dip switch	+7dBu/+22dBu

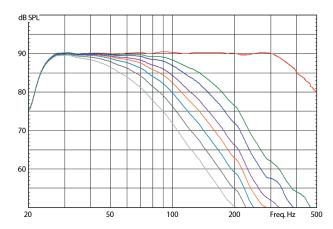
you a clean frequency response down to 24 Hz and up to 300 Hz, for a maximum output power of 112 dB (SPL @ 1m).

As with the highly efficient TS110, don't let your neighbours see you unloading this subwoofer into your house!

Phase inversion	0°/180°				
Switchable satellite filter flat/80Hz					
Variable subwoofer filter	60Hz-140Hz + LFE				
Remote control					
Connectors					
XLR in Left (impedance 10k	·)				
XLR in Right (impedance 10k)					
XLR in LFE (impedance 10k)					
XLR out Left satellite (impedance 10k)					
XLR out Right satellite (imp	edance 10k)				
XLR out LFE (impedance 10k)					
Power consumption	1				
Standby	< 1W				
Full output 410VA					
Misc.					

25.5 kg /56.2 lb

### Frequency response



Weight

TS112: Free-field frequency response (1/6 oct.): LFE + different filter settings down to 60Hz

# **PMR 2.10**



The Passive Monitor Router PMR 2.10 is a modern high quality 2-in – 10-out monitor -switching device. It's a very useful tool wherever there's the need to connect multiple pairs of speakers. Professional studios, pro-audio resellers, distribution showrooms or, indeed, anyone who needs to know how their mixes will translate in different kinds of speakers will certainly enjoy the PMR 2.10.

On the back of the 19" EVE Audio PMR 2.10 you will find two analogue balanced stereo inputs (indicated with a green LED) and ten stereo outputs, all using 6.3mm (1/4") TRS jack sockets of the highest grade.

Switching is made using exclusively balanced signals on high quality encapsulated relays. No other components were added to the signal path, in order to guarantee the cleanest possible signal integrity and consistency over time.

Speaker selection is made using the

included wired-remote via its big and sturdy rotary switch, whilst the source selection can be made directly at the PMR 2.10's front panel.

But that's not all. To display the selected output, you can always glance at the PMR 2.10 and search for the active orange LED at the output section. Or, you can use the included seven-segment digital display which, with a height of 10cm and two user defined brightness levels, can be placed in a convenient location to let you know immediately what speakers you're listening to.

Overall, with its clean and transparent sound characteristics, the included wire-based remote control, and the seven-segment digital display, the PMR 2.10 results as a very simple but powerful idea. Because we beliEVE working with pro-audio speakers should be a pleasure, not a hassle.



# **Technology**

AMT tweeters & Grid	'2
SilverCone woofers	<b>'</b> 4
Bass ports	<b>'</b> 4
Passive radiators	′5
DSP & User interface	'6
SC monitor series control overview 7	7

#### **AMT tweeters & Grid**

A system is only as good as its weakest link. So to properly match the quality of our SilverCone drivers, the R&D team at EVE Audio specifically designed their own tweeters: the  $\mu$ A.M.T., RS1, RS2, RS3 and RS6.

Their principle is based on an Air Motion Transformer (AMT):

A thin folded diaphragm, with a specially designed aluminium layer, is positioned inside a very strong magnetic field. Due to this magnetic field, when electrical current flows through the aluminium layer, the folds of the diaphragm work against each other, similarly to an accordion. This movement causes the diaphragm to push out air at a very fast rate, with a speed transformation in a 4:1 ratio. The result is a combination of higher sound pressure levels, greater transparency, low distortion and improved overall clarity.

This kind of technology, completely implemented by our in-house engineers, guarantees that our ribbon systems are unique and not remotely comparable to other technologies available on the market.

But it's not only internal electronic

differences that make up our technology. We're concerned with every aspect of component design, inside and out. With our ribbon systems RS1, RS2 and RS3; we have constructed large open slots, designed to minimise sound colouration.

#### The Grid

Every EVE Audio studio monitor is supplied with The Grid. The Grid is a small, hexagonally perforated, iron moulded grill that latches on magnetically to your tweeter housing to protect it from any mishaps.

No screwdriver or special tools are needed to attach or remove The Grid. It easily snaps into place when needed, and always with perfect alignment.

Whether you choose to use The Grid or not, it will not influence the reproduction of your high frequencies adversely.

Here at EVE Audio we believe in innovation down to the finest detail.

The Grid latches on magnetically to your tweeter and due to its shape. The Grid snaps into place like magic. Always with perfect alignment.

Whether you choose to use The Grid or not, it will not influence the reproduction of your high frequencies adversely.





Most of our speaker components – like the SilverCone woofers – are not off-the-shelf products, but are developed according to our engineers' specifications. These woofers are driven by either a 1" or 1.5" voice coil, depending on the model. The result is a very tight and dynamic bass response, along with a greater linear excursion when compared to most similar-sized speakers.

In order to minimize distortion even further, we've implemented copper caps onto the woofer's magnet system. These caps help the driver system maintain a symmetrical magnetic field in which the voice coil is positioned. This results in a very low harmonic distortion level and higher overall transparency, even at higher sound pressure levels.

To top it all off, our honeycombstructured diaphragms are coated with glass fibre, which not only helps them achieve the right balance of rigidity and low resonances for the most concise sound reproduction, but also gives the SilverCone its distinct look.

#### **Bass ports**

When it comes to efficient and clean

design, EVE is at the forefront. We took out everything that wasn't needed. And if there is one thing that you don't need to look at constantly in a speaker, that's a big hole on the front!

A bass port – also known as a vented box or reflex port – uses the sound from the back of the diaphragm as a way to increase efficiency at lower frequencies. With proper adjustment of the right parameters (enclosure volume, tube cross-section and length, etc.) you can substantially improve the performance of your speakers.

However, there is also a down side effect of port compression. As you turn up the volume, the efficiency of the port reduces and distortion will increase.

With EVE, we opted for a tuned, larger than normal, rear rectangular port with no hard edges for our bass port design. That's one of the reasons EVE monitors have a high efficiency on the lower frequencies. The result is high sound pressures with tight and punchy bass frequencies that don't cause port distortion.

Crank up the volume, and EVE will deliver a round bass, with no holes to look at every time you glance at your speakers.



EVE Audio is no stranger to unusual technologies, if they prove trustworthy. The passive radiator design of our subwoofers is one of those technologies.

We eliminated the need to use a common bass reflex tube, and replaced it with a passive suspended woofer. With this kind of design, all audible noise coming from air turbulences within the tubes disappear, as well as all the multiple pipe resonances that are a side-effect of a two-sided pipe opening.

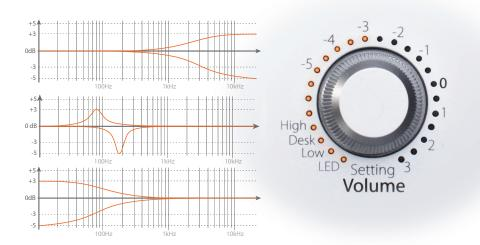
And as the suspension design of the passive radiator has a restoring force

underneath its tuning frequency, this helps reduce all inaudible excursions in the subsonic range. Which in turn results in reduced intermodulation distortion at the audible range.

The result is an easily achieved particularly low tuning or lower cut-off frequency in a very compact cabinet. Now, all our high quality studio monitors have an equally well engineered "smaller" brother to play with!

EVE Audio subwoofers – size isn't everything. Great sound is.

#### **DSP & User interface**



With every EVE Audio speaker, you get precision high resolution DSP electronics that will help you tailor your monitors to the way you work.

If the acronym DSP scares you when you think about monitor speakers, you will be safe with EVE: our DSP electronics are not designed to be intrusive or present you with lots of confusing options.

With EVE, you will have precise control over several filter sections, accurate volume control and phase settings. And all of this can be accomplished directly from the speaker's front panel using just one push knob operation.

There is no need to connect your speakers to your computer and waste time operating dodgy control panels.

The DSP is supported with a high quality 192kHz/24bit A/D converter from Burr-Brown and Cirrus Logic (SC203) which

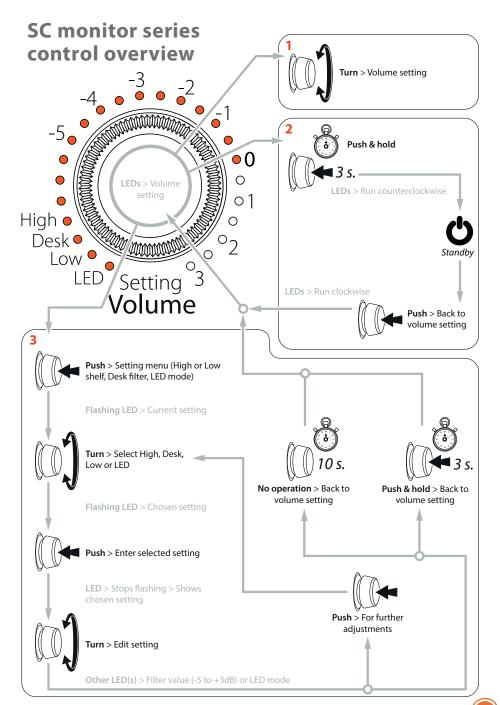
delivers a pristine signal to the DSP section. And as the PWM-amplifiers are directly connected to the DSP section, no additional conversion is necessary. This guarantees an extreme reliability.

For us at EVE, it was important to offer easy DSP adjustment and handling without the use of any additional tools. An LED ring clearly indicates the corresponding status of adjustment – which can be dimmed, of course.

All settings for volume or room adaption can be blocked with a DIP switch on the rear of the monitor to avoid misuse, operating errors or random changes of settings.

This simple, intelligent and clean design will guarantee that your EVE monitors will work with you. Not against you.

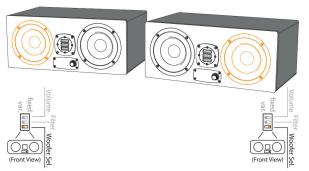
EVE Audio. Set them up and start making music.



Specifications	<u>.</u> 0 000 000 0						
Product	SC203	SC204	SC205	SC207	SC208	SC305	SC307
Description	2-way master/slave	2-way system	2-way system	2-way system	2-way system	3-way system	3-way system
Dimensions (WxHxD) [mm]	116x190x134	145x230x195	175x275x233	215x330x280	255x390x330	425x180x250	500x215x310
Dimensions (WxHxD) ["]	4.56 x 7.48 x 5.27	5.71 x 9.06 x 7.68	6.89 x 10.83 x 9.17	8.46 x 12.99 x 11.02	10.04 x 15.35 x 12.99	16.73 x 7.09 x 9.84	19.69 x 8.46 x 12.2
Free-field frequency range (-3dB)	62Hz - 21kHz	64Hz - 21kHz	53Hz - 21kHz	44Hz - 21kHz	36Hz - 21kHz	50Hz - 21kHz	40Hz - 21kHz
Tweeter	μA.M.T.	AMT RS1	AMT RS1	AMT RS2	AMT RS2	AMT RS3	AMT RS2
Midrange	,						
Mid-Woofer	75mm/3"	100mm/4"	130mm/4"	165mm/6.5"	200mm/8"	130mm/5"	165mm/6.5"
Woofer						130mm/5"	165mm/6.5"
Cross-over frequency	4800Hz	3000Hz	3000Hz	2800Hz	2800Hz	350Hz / 3000Hz	300Hz / 3000Hz
Maximum SPL @ 1m	94dB	96dB	101dB	106dB	112dB	108dB	114dB
Number of amplifiers	4	2	2	2	2	3	3
Output power (woofer)	30W	50W	50W	100W	150W	50W	100W
Output power (mid-driver)						50W	100W
Output power (tweeter)	30W	50W	50W	50W	50W	50W	50W
Protection limiter	X	X	X	Х	Х	X	X
Settings							
Volume	-inf +6dB	-inf +6dB	-inf +6dB	-inf +6dB	-inf +6dB	-inf +6dB	-inf +6dB
High-shelf filter (-5dB - +3dB)	> 3kHz	> 3kHz	> 3kHz	> 3kHz	> 3kHz	> 3kHz	> 3kHz
Desk filter boost (0dB - +3dB)		80Hz	80Hz	80Hz	80Hz	80Hz	80Hz
Desk filter cut (-5dB - 0dB)		200Hz	180Hz	170Hz	160Hz	180Hz	160Hz
Position	flat, desk, console						
Low-shelf filter (-5dB - +3dB)	< 300Hz	< 300Hz	< 300Hz	< 300Hz	< 300Hz	< 300Hz	< 300Hz
LED brightness setting	X	X	X	X	X	X	X
Input select	X						
Level-lock dip switch		X	X	X	X	X	X
Filter-lock dip switch		X	X	X	X	X	X
Woofer-change dip switch						X	X
Input level dip switch	+8dBu/+22dBu						
Standby dip switch	locks cont. mode						
Satellite filter dip switch	80Hz HP filter						
Connectors							
XLR in (impedance)		<b>X</b> (10k)	<b>X</b> (10k)	<b>X</b> (10k)	<b>X</b> (10k)	<b>X</b> (10k)	<b>X</b> (10k)
RCA in (impedance)	left-right (10k)	<b>X</b> (10k)	<b>X</b> (10k)	<b>X</b> (10k)	<b>X</b> (10k)	<b>X</b> (10k)	<b>X</b> (10k)
Dig. optical input	TOSLink						
USB-Input	Type B						
RCA out	Sub out						
Power consumption							
Standby	< 1W	< 1W	< 1W	< 1W	< 1W	< 1W	< 1W
Full output	110VA	70VA	70VA	120VA	170VA	110VA	120VA
Misc.							
Mounting option(s)	X	X	X				
Weight kg/lb.	Master: 1.9/4.19 - Slave: 1.7 /3.75 - Flexipad: 0.19/0.86	3.8 / 8.4	5 / 11	8 / 17.6	10.9 / 24	8.5 / 18.7	12.4 / 27.3

#### Woofer Sel. switch setting

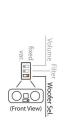
With the SC305/SC307 placed horizontally in a stereo system, the rear Woofer Sel. switch should be set so that the bass woofer (orange) of each monitor is pointing to the outside of the sound field and the mid-woofer (black) to the inside.

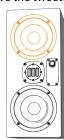


With the SC305/SC307 placed vertically, the rear Woofer Sel. switch should be set differently depending on the listening position:

If the ears are below the tweeter line, the bass woofer (orange) of each monitor should be set above the tweeter.







If the listening position is higher than the tweeter line, the bass woofer (orange) of each monitor should be set below the tweeter.







	1 <u>0</u> 000 060 0	_ <u> </u>	1 <u>0</u> 000 0 0 0 0	
Product	SC407	SC408	SC3010	SC3012
Description	4-way system	4-way system	Main system	Main system
Dimensions (WxHxD) [mm]	600x260x320	710x330x440	435x650x490	435x650x490
Dimensions (WxHxD) ["]	23.62 x 10.24 x 12.6	27.95 x 12.99 x 17.32	17.13 x 25.59 x 19.29	17.13 x 25.59 x 19.29
Free-field frequency range (-3dB)	35Hz - 21kHz	32Hz - 21kHz	25Hz - 21kHz	25Hz - 21kHz
Tweeter	AMT RS3	AMT RS3	AMT RS6	AMT RS6
Midrange	100mm/4"	130mm/5"	130mm/5"	130mm/5"
Mid-Woofer				
Woofer	2 x 165mm/6.5"	2 x 200mm/8"	250mm/10"	300mm/12"
Cross-over frequency	280Hz / 3000Hz	250Hz / 3000Hz	240Hz / 1800Hz	220Hz / 1800Hz
Maximum SPL @ 1m	116dB	118dB	114dB	118dB
Number of amplifiers	4	4	3	3
Output power (woofer)	2 x 185W	2 x 250W	800W	800W
Output power (mid-driver)	180W	250W	250W	250W
Output power (tweeter)	50W	50W	250W	250W
Protection limiter	X	X	X	X
Settings				
Volume	-inf +6dB	-inf +6dB	-inf +6dB	-inf +6dB
High-shelf filter (-5dB - +3dB)	> 3kHz	> 3kHz	> 3kHz	> 3kHz
Desk filter boost (0dB - +3dB)	80Hz	80Hz	80Hz	80Hz
Desk filter cut (-5dB - 0dB)	160Hz	160Hz	160Hz	160Hz
Position				
Low-shelf filter (-5dB - +3dB)	< 300Hz	< 300Hz	< 300Hz	< 300Hz
LED brightness setting	X	X	X	X
Input select				
Level-lock dip switch	X	X	X	X
Filter-lock dip switch	X	X	X	X
Woofer-change dip switch				
Input level dip switch	+7dBu/+22dBu	+7dBu/+22dBu	+7dBu/+22dBu	+7dBu/+22dBu
Standby dip switch				
Satellite filter dip switch				
Connectors				
XLR in (impedance)	<b>X</b> (10k)	<b>X</b> (10k)	<b>X</b> (10k)	<b>X</b> (10k)
RCA in (impedance)	<b>X</b> (10k)	<b>X</b> (10k)	<b>X</b> (10k)	<b>X</b> (10k)
Dig. optical input				
USB-Input				
RCA out				
Power consumption				
Standby	< 1W	< 1W	< 1W	< 1W
Full output	300VA	350VA	1000VA	1000VA
Misc.				
Mounting option(s)				
Weight kg/lb.	18 / 39.7	29.5 / 65	37 / 81.6	44 / 97

80)

				<u> </u>
Product	TS107	TS108	TS110	TS112
Description	Subwoofer	Subwoofer	Subwoofer	Subwoofer
Dimensions (WxHxD) [mm]	230x355x300	280x415x365	330x485x430	390x560x508
Dimensions (WxHxD) ["]	9.06 x 13.98 x 11.81	11.02 x 16.34 x 14.37	12.99 x 19.09 x 16.93	15.35 x 22.05 x 20
Free-field frequency range (-3dB)	36Hz - 300Hz	33Hz - 300Hz	28Hz - 300Hz	24Hz - 300Hz
Woofer	165mm/6.5"	195mm/8"	250mm/10"	300mm/12"
Maximum SPL @ 1m	102dB	105dB	108dB	112dB
Number of amplifiers	1	1	1	1
Output power	100W	150W	250W	400W
Protection limiter	X	X	X	X
Settings				
Volume	-inf +6dB	-inf +6dB	-inf +6dB	-inf +6dB
System volume (Satellite & Sub)	-inf +6dB	-inf +6dB	-inf +6dB	-inf +6dB
Subwoofer volume	-inf +6dB	-inf +6dB	-inf +6dB	-inf +6dB
LED brightness setting	Х	Х	Х	X
Level-lock dip switch	X	X	X	X
Filter-lock dip switch	Х	Х	Х	Х
Input level dip switch	+7dBu/+22dBu	+7dBu/+22dBu	+7dBu/+22dBu	+7dBu/+22dBu
Phase inversion	0°/180°	0°/180°	0°/180°	0°/180°
Switchable Satellite filter	flat/80Hz	flat/80Hz	flat/80Hz	flat/80Hz
Variable Subwoofer filter	60Hz-140Hz + LFE	60Hz-140Hz + LFE	60Hz-140Hz + LFE	60Hz-140Hz + LFE
Remote control	X	X	X	X
Connectors				
XLR in left (impedance)	<b>X</b> (10k)	<b>X</b> (10k)	<b>X</b> (10k)	<b>X</b> (10k)
XLR in right (impedance)	<b>X</b> (10k)	<b>X</b> (10k)	<b>X</b> (10k)	<b>X</b> (10k)
XLR in LFE (impedance)	<b>X</b> (10k)	<b>X</b> (10k)	<b>X</b> (10k)	<b>X</b> (10k)
XLR out Satellite left (impedance)	<b>X</b> (10k)	<b>X</b> (10k)	<b>X</b> (10k)	<b>X</b> (10k)
XLR out Satellite right (impedance)	<b>X</b> (10k)	<b>X</b> (10k)	<b>X</b> (10k)	<b>X</b> (10k)
XLR out LFE (impedance)	<b>X</b> (10k)	<b>X</b> (10k)	<b>X</b> (10k)	<b>X</b> (10k)
Power consumption	(1011)	(101.)	(10)	(13)
Standby	< 1W	< 1W	< 1W	< 1W
Full output	120VA	170VA	250VA	410VA
Misc.				
Weight kg/lb.	8.2 / 18.1	11.5 / 25.3	19.6 / 43.2	25.5 / 56.2
<i>y</i>				
System recommendations	TS107	TS108	TS110	TS112
Room area (m²)	up to 15 m <sup>2</sup>	15 to 20 m <sup>2</sup>	20 to 25 m <sup>2</sup>	25 to 30 m <sup>2</sup>
Room area (sq ft)	up to 161 sp ft	162 to 215 sq ft	215 to 269 sq ft	269 to 323 sq ft
Room volume (m³)	up to 40 m <sup>3</sup>	40 to 50 m <sup>3</sup>	50 to 70 m <sup>3</sup>	70 to 90 m <sup>3</sup>
Room volume (cu ft)	up to 1412 cu ft	1412 to 1766 cu ft	1766 to 2472 cu ft	2472 to 3178 cu ft
Satellites for 2.1 setup	SC203, SC204, SC205	SC205, SC207, SC305	SC207, SC208, SC307,	SC208, SC307, SC407,
Sutcinites for 2.1 setup	30203/30201/30203	30203, 30201, 30303	SC407, SC408	SC408
Satellites for 5.1 setup	SC203, SC204	SC203, SC204, SC205	SC204, SC207, SC208,	SC205, SC207, SC208, SC305,
)	,		SC305	SC307, SC407, SC408

PMR 2.10
Passive Monitor Router
483x43x266
19 x 1.69 x 10.5
1/2
green: in / red: out
orange, height: 10cm
Out selection + mute
2 x stereo
10 x stereo
2 / 4.41
100-240V
50VA















#### **EVE Audio GmbH**

Ernst Augustin Str. 1a, 12489 Berlin, Germany Phone: +49-30-6704 4180 Fax: +49-30-6704 4188 Email: info@eve-audio.com Web: www.eve-audio.com Facebook: www.facebook.com/EveAudio Twitter: https://twitter.com/EveAudio