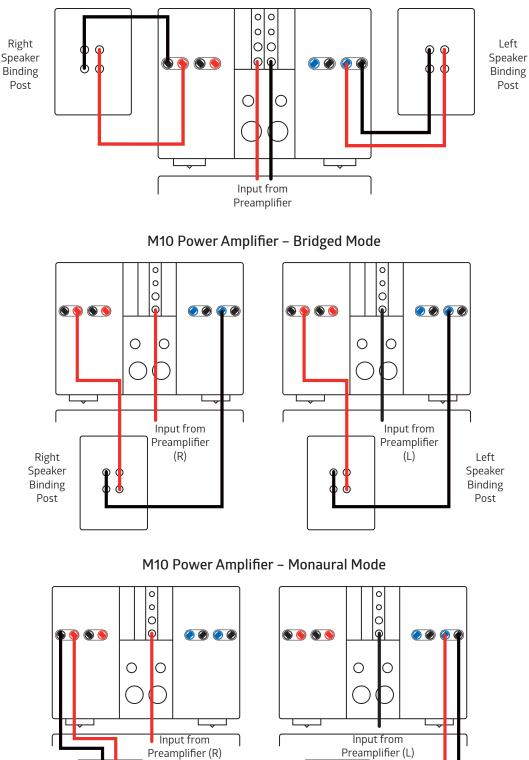
## -CH-

## **M10 Power Amplifier**

## System Topology Diagrams

M10 Power Amplifier – Stereo Mode

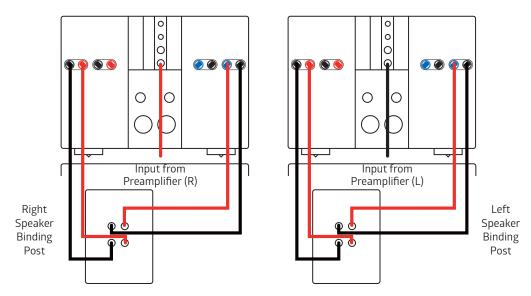


Right Speaker Binding Post

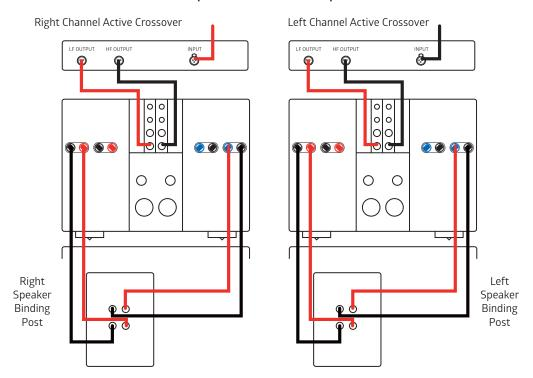




## M10 Power Amplifier – Passive Bi-Amplification Mode



M10 Power Amplifier – Active Bi-Amplification Mode



Please Note: Each channel on the M10 is fitted with two sets of binding posts. These outputs are identical and are provided to facilitate cable routing and bi-wiring.

